Changing your e-portfolio password

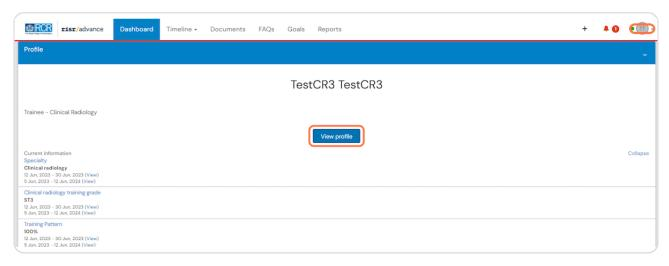
7 Steps

Created by WDAT

Creation Date June 30, 2023 Last Updated

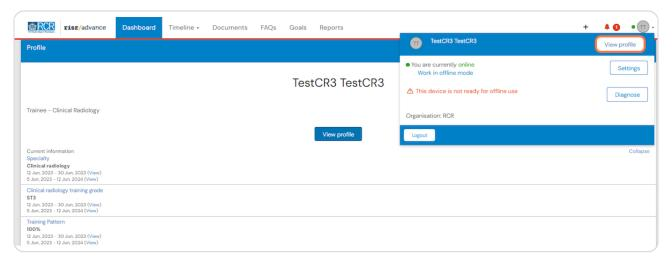
July 17, 2023

From your dashboard you can either click on View profile or on your initials in the top right corner



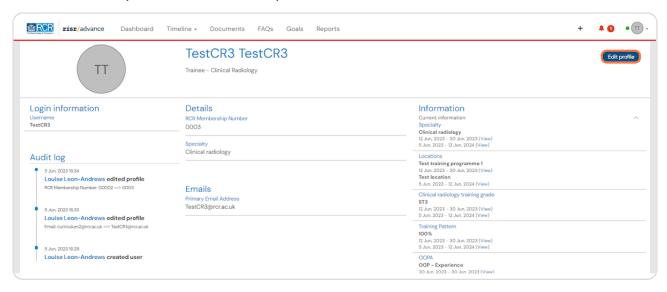
STEP 2

If you use the icon in the top right, you will then need to click on View profile



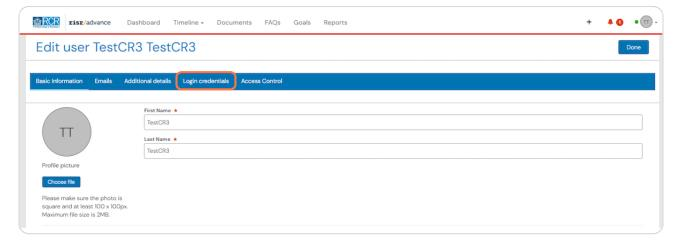
Click on Edit profile

This page will show a summary of your user information and this is a good opportunity to make sure that your information is up to date

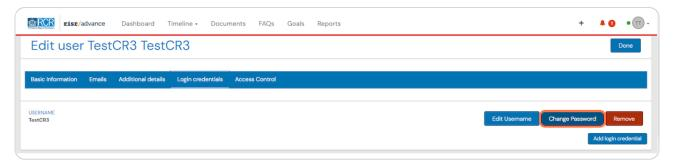


STEP 4

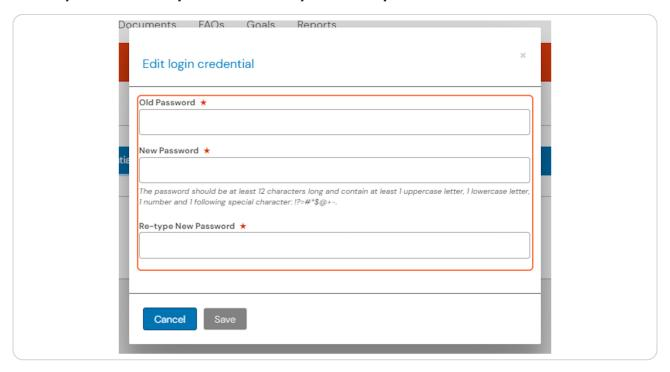
Click on Login credentials



Click on Change Password



STEP 6 Enter your current password and your new password and click on Save



Click on Done

